DETERMINATION OF PARAMETERS OF DILY PHASE TRANSITIONS (T₀, *a*, L₀ (T), dL₀ /dT) Y_{0,5}Cd_{0,5}Ba₂Cu₃O_{7-δ} HTSC MATERIAL

V.M. ALIYEV, J.A. RAHIMOV¹, G.A. ALIYEVA²

Institute of Physics of the National Academy of Sciences of Azerbaijan, H. Javid Ave., 131, Baku, AZ 1143 ¹ Azerbaijan Medical University AZ 1022, Baku, st. Bakikhanov, 23 ²Institute INKhP NAS of Azerbaijan AZ 1025, Baku, Khojaly ave., 30 v_aliev@bk.ru

The effect of substitution of *Y* for *Cd* on the mechanism of the formation of excess conductivity in YBa₂Cu₃O₇₋₈ polycrystals is investigated. With the substitution of *Cd* for *Y*, the resistivity ρ of the Y_{0.5}Cd_{0.5}Ba₂Cu₃O₇₋₈ sample increases noticeably, and the value of the critical temperature of the transition to the superconducting state (*T_c*) decreases.

It is shown that superconducting phase transitions (PTS) in them have a diffuse character. The parameters of the blurring of the FP are determined: T_0 , a, L_0 (T), and dL_0/dT . It was found that in YBa₂Cu₃O₇₋₈ HTSC material, partial substitution of Y for Cd atoms significantly reduces the PT region and increases dL_0/dT .

Keywords: superconductivity, phase transition, $Y_{0.5}Cd_{0.5}Ba_2Cu_3O_{7-\delta}$, transition rate **PACS:** 74.25. Fy, 74.20. Mn, 74.72. \pm h, 74.25. \pm q, 74.25. Jb

1. INTRODUCTION

Although more than thirty years have passed since the discovery of high-temperature superconducting materials, their synthesis is an unsolved problem. The main disadvantages of traditional methods for obtaining *HTSC* materials are low rate, incomplete completion of the solid-phase reaction, as well as the complexity of directional formation of the real structure of the final material, which determines its structuresensitive properties.

The study of phase transitions (PT) is one of the topical and studied areas of solid-state physics. This is due to the close connection between PT and many branches of solid-state physics. One of the topical issues is to identify the classification of the studied FP, to what extent it is blurred, and how it is possible to influence the degree of blurring. For this, it is necessary to determine the parameters of the phase transition, which makes it possible to judge the degree of its blurring. An analysis of the temperature dependences of the electrical properties of high-temperature superconductors near and in the region of the phase transition shows that the phase transitions in them are of a diffuse nature and this follows from the features of type-II superconductors. But the study of blurring issues near and in the FP, region reveals the mechanisms leading to blurring, with the help of which one can judge the quality of the object under study. Th 1. is especially true for new modified HTSC materials. The first studies of PT smearing in HTSCs were performed for bismuth ceramics and a polycrystalline sample [1, 2]. The results were interpreted within the framework of the theory of diffuse phase transitions [3]; therefore, this work is devoted to the determination of the parameters of phase transitions blurring in Y_{0.5}Cd_{0.5}Ba₂Cu₃O_{7-δ} HTSC material.

2. EXPERIMENTAL RESULTS AND THEIR ANALYSIS

The synthesis of YBa₂Cu₃O_{7- δ} and Y_{0,5}Cd_{0,5}Ba₂Cu₃O_{7- δ} was carried out in two stages [4, 5]. At the first stage, the initial components in a stoichiometric ratio were mixed and annealed in air at a temperature of *1120K* for *25h*. At the second stage, the resulting compositions were annealed in oxygen (*P*=1.2–1.5*atm*) at a temperature of *1190K* for *25h* and slowly cooled to room temperature.

Samples with dimensions 8×4×3 mm were cut from compressed tablets (diameter 12 mm, thickness 3 mm) of the synthesized polycrystals. The electrical resistance was measured according to the standard four-probe scheme. The current contacts were created by applying a silver paste with the subsequent connection of silver wires 0.05mm in diameter to the ends of the polycrystalline to ensure uniform current spreading over the sample. Potential contacts were also created, which were located on the surface of the sample in its middle part. Then, a three-hour annealing was carried out at a temperature of 200°C in an oxygen atmosphere. This procedure made it possible to obtain a contact resistance of less than 10hm and to carry out resistive measurements at transport currents up to 10mA in the ab-plane.

3. RESULTS AND ITS DISCUSSION

The temperature dependences of the resistivity $\rho(T) = \rho ab(T)$ of the synthesized polycrystals YBa₂Cu₃O_{7- $\delta}$ (1) and Y_{0,5}Cd_{0,5}Ba₂Cu₃O_{7- δ} (2) are shown in fig. 1. The $\rho(T)$ dependences of the YBa₂Cu₃O_{7- δ} sample (fig.1) have a shape characteristic of optimally doped *HTSCs*. The linear course of the temperature dependence of the resistivity of samples *YI* and *Y2* in the normal phase is well extrapolated by the expression ρn (T)=($\rho_0 + \kappa T + BT^2$) (here *B* and *k* are some constants).}

131, H.Javid ave, AZ-1143, Baku ANAS, Institute of Physics E-mail: jophphysics@gmail.com

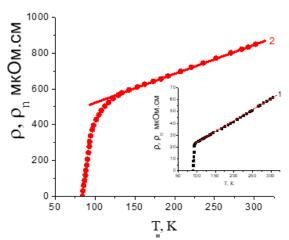


Fig. 1. Temperature dependences of the resistivity of the samples: 1- YBa₂Cu₃O_{7-δ},
2- Y_{0.5}Cd_{0.5}Ba₂Cu₃O_{7-δ}. The straight lines represent ρ_n(*T*), extrapolated to low temperatures.

As seen from fig.1, the critical temperatures of samples *Y1* and *Y2* are $T_c 1=90.1K$ and $T_c 2=84.6K$, respectively. In this case, the resistivity $\rho(T)$ of the Y2 sample in the normal phase at 300 K in comparison with YBa₂Cu₃O_{7- δ} increases by almost 14 times. The critical temperature of samples *Y1* and *Y2* is $T_0 1=92.58K$ and $T_0 2=91.1K$, respectively.

In papers [6-9], the questions of *PT* smearing in *HTSC* are investigated. It is shown that the determination of the PT parameters contributes to the identification of the law of the transition of the normal phase to the *SC* phase, the degree and region of its smearing, the influence of the magnetic field and various types of defects in ceramic samples. This becomes possible if the exact temperature of the *FP*- T_0 , the temperature constant of the FP-a, the phase distribution function $-L_0(T)$ and the temperature rate of the *FP*- dL_0/dT are determining these parameters is based on the theoretical model of the *RFP* [3] and is described and tested in detail in [1, 2, 6-9].

The theory of diffuse phase transitions (RFP) in condensed systems is based on the introduction of the switch-on function L(T). It is assumed that if the thermodynamic potentials of the α and β -phases are denoted by Φ_{α} and Φ_{β} , then the total thermodynamic potential in the region of coexistence of the phases $\Phi(T)$ can be represented as:

$$\Phi(T) = \Phi_{\alpha}(T) - \Delta \Phi(T). L(T)$$
(1)

where its change is $\Delta \Phi$ (T) = Φ_{α} (T) - Φ_{β} (T). When FP occurs in the interval $\Delta T = T_2 - T_1$ (T₂>T₁), the switching function L must satisfy the conditions

$$\mathbf{L}_{0}(\mathbf{T}) = \begin{cases} 0 & T < T_{1} \\ 0 < L < 1 & T_{1} < T < T_{2} \\ 1 & T > T_{2} \end{cases}$$
(2)

According to the theory of the RFP, for L(T) in the zeroth approximation it was obtained

$$L_0(T) = \frac{1}{1 + exp[a_0(T - T_0)]}$$
(3)

Taking into account that $L_0(T)$ characterizes the relative fraction of phases in the region of their coexistence, it can be represented in a simple form

$$L_0(T) = \frac{m_\beta(T)}{m_\alpha(T) + m_\beta(T)} = \left[1 + \frac{m_\alpha(T)}{m_\beta(T)}\right]$$
(4)

where m α and m β are the masses of the α and β phases. From the joint solution of (3) and (4) it is obtained that

$$a = (T_0 - T) - 1. \ln m_{\alpha} / m_{\beta}$$
 (5)

Since and is a constant, the factor $\ln(m_{\alpha}/m_{\beta})$ in (5) must be a linear function of temperature. Therefore, from the temperature dependence of $\ln(m_{\alpha}/m_{\beta})$, the temperature $PT=T_0$ is determined. The most informative is the derivative L_0 (T) with respect to temperature, which expresses the temperature rate of phase transformations of each phase:

$$\frac{\partial L}{\partial T} = -\frac{a}{2} \cdot \frac{1}{1 + ch[a_0(T - T_0)]} \tag{6}$$

To quantitatively characterize the blurring of the *PT*, one can the half-width of the dL_0/dT curve, i.e., temperature range

$$2\Delta T^* = -3,52/a.$$
 (7)

In the case of superconductors, if the normal phase (n.f.) is taken as one phase, and the superconducting phase (s.p.f.) is taken as the other, then the proposed method can be applied to HTSC as well. Then the corresponding masses will take the value of mn and ms and they should be determined from the changes in the physical characteristics in the region of the SP FP. In this case, they are determined from the data ρ (*T*). From the temperature dependence $\ln (m_n/m_s)$, the temperature FP-T₀ (the point of intersection of straight lines with the abscissa axis) was found, and from the slope $\Delta ln (m_n / m_s) / \Delta T$ (tangent of the angle) the temperature constant a (Fig.2). These parameters made it possible to calculate the temperature dependence $L_0(T)$ using formula (3) (Fig. 3), and using (6) dL_0/dT (Fig. 4). The results of calculations showed that with partial substitution of cadmium for yttrium in Y-Ba-Cu-O, the indicated PT parameters change, i.e., for YBa2Cu3O7-8 SP material $T_0 = 92.58K$, a = -0.7074, $L_0(T) = 0.5$ and $dL_0/dT=0.128$, and for Y_{0.5}Cd_{0.5}Ba₂Cu₃O_{7- δ} was T₀ =91.1K, a = -2.1, $L_0(T) = 0.50 dL_0/dT = 0.141$. Note that with the substitution of Cd for Y, the degree of blurring calculated according to equation (7) decreases and for Y1 and Y2 is 2.48K and 0.83K, respectively. In this case, the rate of phase transformations (dL_0/dT) of sample Y2 in comparison with Y1 increases 1.1 times. Thus, we can conclude that the quality of yttrium ceramics improves upon partial substitution of Y atoms for Cd atoms. It can be assumed that, in this case, the concentration of defects decreases.

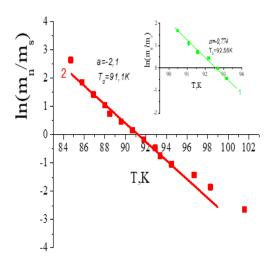


Fig. 2. Temperature dependences ln(m_n/m_s) for samples: 1- YBa₂Cu₃O_{7-δ}, 2- Y_{0.5}Cd_{0.5}Ba₂Cu₃O₇₋

δ.

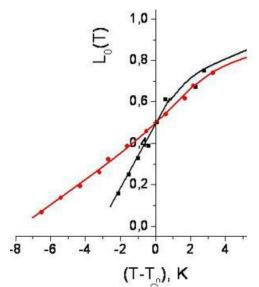


Fig. 3. Temperature dependences of the switch-on function L (T) for samples: 1- YBa₂Cu₃O_{7-δ}, 2-Y_{0.5}Cd_{0.5}Ba₂Cu₃O_{7-δ}.

- S.A. Aliev, S.S. Ragimov, V.M. Aliev. Transactions of ANA of sciences physics and astronomy. 2001, 2.5, p. 67-71
- [2] S.A. Aliev, S.S. Ragimov, V.M. Aliev. Azerbaijan Journal of Physics. 2003, 3-4, p. 30-34.
- [3] *B.N. Rolov.* "Blurred phase transitions". Riga, 1972, p. 311.
- [4] S.A. Aliev, S.S. Ragimov, V.M. Aliev. Azerbaijan Journal of Physics, 2004, 10, 4, p.42-43.
- [5] V.M. Aliev, R.I. Selimzade, J.A. Ragimov, et al. Physics of low temperatures, 2020, 46, 9, p. 1068– 1077.

Received: 17.01.2022

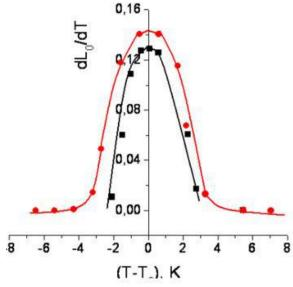


Fig. 4. Temperature dependences of the derivative of the switch-on function dL/dT for samples: 1-YBa₂Cu₃O_{7 δ}, 2-Y_{0.5}Cd_{0.5}Ba₂Cu₃O_{7 δ}.

4. CONCLUSION

Studies and analyzes have shown that the substitution of *Cd* for *Y* leads to a slight decrease in the critical temperatures of the Y_{0.5}Cd_{0.5}Ba₂Cu₃O_{7- δ} sample in comparison with YBa₂Cu₃O_{7- δ} (respectively, *T_c1=90.1K* and *T_c2=84K*). In this case, the resistivity ρ (T) of the Y2 sample in the normal phase at *300K* in comparison with YBa₂Cu₃O_{7- δ} increases by almost 14 times.

It is shown that superconducting phase transitions (*PTs*) in them have a diffuse character. The parameters of the blurring of the *FP* are determined: T_{0} , *a*, $L_0(T)$, and dL_0/dT . It was found that the degree of smearing (ΔT^*) of the Y_{0.5}Cd_{0.5}Ba₂Cu₃O_{7- δ} sample upon the substitution of *Cd* for Y in the Y–Ba–Cu–O system decreases three times.

- [6] S.A. Aliyev. Azerbaijan Journal of Physics. 2002, 8, 4, p. 32-36.
- [7] *V.M. Aliev.* Transactions of ANA of sciences physics and astronomy. 2010, 30, 2, p. 59-63.
- [8] *V.M. Aliev.* Transactions of ANA of sciences physics and astronomy. 2011, 31, 2, p. 113-117.
- [9] S.A. Aliyev. "Blurring of phase transitions in semiconductors and high temperature superconductors", Baku: publishing house "science", 2007, p. 286.